

Modular Cooking Range Line thermaline 90 - 4 Zone Induction Top on Static Oven, 1 Side with Backsplash H=800

ITEM #		
MODEL #		
NAME #		
SIS #		
AIA#		



589669 (MCIMFBJ8AO)

Induction Top, 4 zones, oneside operated with backsplash, on Oven

Short Form Specification

Item No.

Unit constructed according to DIN 18860 2 with 20 mm drop nose top and 70 mm recessed plinth. Internal frame for heavy duty sturdiness in stainless steel. 2 mm top in 1.4301 (AISI 304). Flat surface construction, easily cleanable. THERMODUL connection system enables seamless worktop when units are connected and avoids soil penetrating. Smooth glass ceramic surface without any "dead" spots allows for quick and easy cleaning. Features 9 power levels with fast deployment to full heating power and very low heat dissipation to the kitchen. Electric static oven base with 40 mm thick oven door and ribbed enamelled steel base plate. Constructed according to 1.4301 (AISI 304). Oven chamber with 2 levels of runners for 2/1 GN shelves to enable simultaneous and faster cooking. Heavy duty thermostat with temperature range up to 300°C, electronic sensor for precise temperature control and manual humidity control in the cooking chamber. Upper heating element can also be used for grilling, with or without ventilating mode. Overheat protection switches off the supply in case of overheating. Standby function saves energy and quickly recovers maximum power. Metal knobs and oven handles ergonomically designed with embedded hygienic silicon "soft" grip enable easier handling and cleaning

Main Features

- Fast deployment with full heating power immediately.
- Low heat dissipation to the kitchen.
- Overheat protection: a temperature sensor switches off the supply in case of overheating.
- Pans can easily be moved from one area to another without lifting.
- The smooth glass-ceramic surface can be quickly and easily cleaned, thus providing maximum hygiene.
- All major components may be easily accessed from the front.
- THERMODUL connection system creates a seamless work top when units are connected to each other thus avoiding soil penetrating vital components and facilitating the removal of units in case of replacement or service.
- Metal knobs with embedded hygienic "softtouch" grip for easier handling and cleaning.
 The special design of the controls prevents infiltration of liquids or soil into vital components.
- 9 power levels.
- Large visible digital display manufactured in tempered glass to resist heat and chemicals, showing temperatures or power settings. The display also shows on/off status of the appliance and on/off status of the heating elements.
- Unit constructed according to DIN 18860_2 with 70 mm recessed plinth.
- 40 mm thick oven door for heat insulation.
- Handles are ergonomically designed with silicon "soft" grip for easy handling and cleaning.
- Oven chamber to have 2 levels of runners to accommodate 2/1 GN trays and ribbed enamelled steel base plate.
- The upper heating element of the oven can also be used for grilling.
- Manual control of humidity in cooking chamber.
- Electronic sensor for precise temperature control.
- Oven temperature up to 300 °C

Construction

- Control light for each zone.
- 2 mm top in 1.4301 (AISI 304).
- Flat surface construction with minimal hidden areas to easily clean all surfaces
- Unit constructed according to DIN 18860_2 with 20 mm drop nose top.
- Unit constructed according to DIN 18860_2







with 20 mm drop nose top and 70 mm recessed plinth.

- IPX5 water resistance certification.
- Internal frame for heavy duty sturdiness in stainless steel.

Sustainability

side



DNIC 010 (01 D

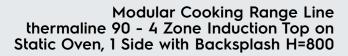
- Standby function for energy saving and fast recovery of maximum power.
- This model is compliant with Swiss Energy Efficiency Ordinance (730.02).

Included Accessories

• 1 of Grid, chromium plated, for PNC 910652 ovens 2/1 GN

Optional Accessories

 Bottom steel plate 2/1 GN for fire clay plate 800&900 with baking oven Fire clay plate 2/1 GN for ovens Connecting rail kit for appliances with backsplash, 900mm Portioning shelf, 1000mm width Portioning shelf, 1000mm width Portioning shelf, 1000mm width Folding shelf, 300x900mm Fixed side shelf, 200x900mm Fixed side shelf, 300x900mm Fixed side shelf, 300x900mm Fixed side shelf, 400x900mm PNC 912582 PNC 912582 PNC 912589 PNC 912589 PNC 912590 PNC 912591 PNC 912591 PNC 912600 PNC 912600 PNC 912624 PNC 912624 PNC 912627 PNC 912627 PNC 912903 PNC 912903 PNC 912981 PNC 912920 PNC 912981 PNC 912920 PNC 912981 PNC 912982 	 Scraper for cook tops 	PNC 910601	
clay plate 800&900 with baking oven Fire clay plate 2/1 GN for ovens Connecting rail kit for appliances with backsplash, 900mm Portioning shelf, 1000mm width Portioning shelf, 1000mm width Folding shelf, 300x900mm Folding shelf, 400x900mm Fixed side shelf, 200x900mm Fixed side shelf, 300x900mm Fixed side shelf, 400x900mm Fixed side shelf, 400x900mm Fixed side shelf, 200x900mm Fixed s	 Baking sheet 2/1 GN for ovens 	PNC 910651	
 Connecting rail kit for appliances with backsplash, 900mm Portioning shelf, 1000mm width Polding shelf, 300x900mm Fixed side shelf, 200x900mm Fixed side shelf, 300x900mm Fixed side shelf, 400x900mm PNC 912589 PNC 912589 PNC 912590 PNC 912591 PNC 912591 PNC 912600 PNC 912624 PNC 912624 PNC 912624 PNC 912627 PNC 912627 PNC 912903 PNC 912903 PNC 912981 PNC 912981 PNC 912981 PNC 912982 PNC 912983 PNC 912982 PNC 912982 PNC 912982 PNC 912983 PNC 912982 PNC 912983 PNC 912982 PNC 912982 PNC 912982 PNC 912983 	clay plate 800&900 with baking	PNC 910655	
with backsplash, 900mm Portioning shelf, 1000mm width Portioning shelf, 200x900mm Portioning shelf, 400x900mm Portioning shelf, 200x900mm Portioning shelf, 200x90mm Portioning shelf, 200x	• Fire clay plate 2/1 GN for ovens	PNC 910656	
 Portioning shelf, 1000mm width Folding shelf, 300x900mm Folding shelf, 400x900mm Fixed side shelf, 200x900mm Fixed side shelf, 300x900mm Fixed side shelf, 300x900mm Fixed side shelf, 400x900mm Fixed side shelf, 400x900mm Stainless steel front kicking strip, 1000mm width Stainless steel side kicking strips left and right, against the wall, 900mm width Stainless steel side kicking strips left and right, back-to-back, 1810mm width Stainless steel plinth, against wall, 1000mm width Connecting rail kit for appliances with backsplash: modular 90 (on the left) to ProThermetic tilting (on the right), ProThermetic stationary (on the left) to ProThermetic tilting (on the right) Connecting rail kit for appliances with backsplash: modular 90 (on the right) to ProThermetic tilting (on the right) Connecting rail kit for appliances with backsplash: modular 90 (on the right) to ProThermetic tilting (on the left), ProThermetic tilting (on the left), ProThermetic tilting (on the left) Back panel, 1000x800mm, for PNC 912582 PNC 912624 PNC 912627 PNC 912903 PNC 912981 PNC 912982 PNC 912982 PNC 912982 PNC 912982 PNC 912982 		PNC 912499	
 Folding shelf, 300x900mm Folding shelf, 400x900mm Fixed side shelf, 200x900mm Fixed side shelf, 300x900mm Fixed side shelf, 400x900mm Fixed side shelf, 400x900mm Stainless steel front kicking strip, 1000mm width Stainless steel side kicking strips left and right, against the wall, 900mm width Stainless steel side kicking strips left and right, back-to-back, 1810mm width Stainless steel plinth, against wall, 1000mm width Connecting rail kit for appliances with backsplash: modular 90 (on the left) to ProThermetic tilting (on the right) Connecting rail kit for appliances with backsplash: modular 90 (on the right) Connecting rail kit for appliances with backsplash: modular 90 (on the right) Connecting rail kit for appliances with backsplash: modular 90 (on the right) Connecting rail kit for appliances with backsplash: modular 90 (on the right) to ProThermetic tilting (on the left), ProThermetic tilting (on the left) Back panel, 1000x800mm, for PNC 912582 PNC 912624 PNC 912627 PNC 912903 PNC 912981 PNC 912982 PNC 912982 PNC 912982 PNC 912982 PNC 912982 	•		
 Folding shelf, 400x900mm Fixed side shelf, 200x900mm Fixed side shelf, 300x900mm Fixed side shelf, 400x900mm Fixed side shelf, 400x900mm Stainless steel front kicking strip, 1000mm width Stainless steel side kicking strips left and right, against the wall, 900mm width Stainless steel side kicking strips left and right, back-to-back, 1810mm width Stainless steel plinth, against wall, 1000mm width Connecting rail kit for appliances with backsplash: modular 90 (on the left) to ProThermetic tilting (on the right) Connecting rail kit for appliances with backsplash: modular 90 (on the right) to ProThermetic tilting (on the left), ProThermetic tilting (on the left), ProThermetic tilting (on the left), ProThermetic tilting (on the left) Back panel, 1000x800mm, for 	 Portioning shelf, 1000mm width 		
 Fixed side shelf, 200x900mm Fixed side shelf, 300x900mm Fixed side shelf, 400x900mm Stainless steel front kicking strip, 1000mm width Stainless steel side kicking strips left and right, against the wall, 900mm width Stainless steel side kicking strips left and right, back-to-back, 1810mm width Stainless steel plinth, against wall, 1000mm width Connecting rail kit for appliances with backsplash: modular 90 (on the left) to ProThermetic tilting (on the right), ProThermetic stationary (on the left) to ProThermetic tilting (on the right) to ProThermetic tilting (on the left), ProThermetic tilting (on the left), ProThermetic stationary (on the right) to ProThermetic tilting (on the left) Back panel, 1000x800mm, for 			_
 Fixed side shelf, 300x900mm Fixed side shelf, 400x900mm Stainless steel front kicking strip, 1000mm width Stainless steel side kicking strips left and right, against the wall, 900mm width Stainless steel side kicking strips left and right, back-to-back, 1810mm width Stainless steel plinth, against wall, 1000mm width Connecting rail kit for appliances with backsplash: modular 90 (on the left) to ProThermetic tilting (on the right), ProThermetic stationary (on the left) to ProThermetic tilting (on the right) to ProThermetic tilting (on the left), ProThermetic stationary (on the right) to ProThermetic tilting (on the left) Back panel, 1000x800mm, for 			
 Fixed side shelf, 400x900mm Stainless steel front kicking strip, 1000mm width Stainless steel side kicking strips left and right, against the wall, 900mm width Stainless steel side kicking strips left and right, back-to-back, 1810mm width Stainless steel plinth, against wall, 1000mm width Connecting rail kit for appliances with backsplash: modular 90 (on the left) to ProThermetic tilting (on the right), ProThermetic stationary (on the left) to ProThermetic tilting (on the right) to ProThermetic tilting (on the left), ProThermetic tilting (on the left), ProThermetic tilting (on the left), ProThermetic stationary (on the right) to ProThermetic tilting (on the left) Back panel, 1000x800mm, for 	 Fixed side shelf, 200x900mm 		
 Stainless steel front kicking strip, 1000mm width Stainless steel side kicking strips left and right, against the wall, 900mm width Stainless steel side kicking strips left and right, back-to-back, 1810mm width Stainless steel plinth, against wall, 1000mm width Connecting rail kit for appliances with backsplash: modular 90 (on the left) to ProThermetic tilting (on the right), ProThermetic stationary (on the left) to ProThermetic tilting (on the right) to ProThermetic tilting (on the left), ProThermetic tilting (on the left) Back panel, 1000x800mm, for 	 Fixed side shelf, 300x900mm 		
 Stainless steel side kicking strips left and right, against the wall, 900mm width Stainless steel side kicking strips left and right, back-to-back, 1810mm width Stainless steel plinth, against wall, 1000mm width Connecting rail kit for appliances with backsplash: modular 90 (on the left) to ProThermetic tilting (on the right), ProThermetic stationary (on the left) to ProThermetic tilting (on the right) to ProThermetic tilting (on the right) to ProThermetic tilting (on the left), ProThermetic tilting (on the left), ProThermetic tilting (on the left), ProThermetic stationary (on the right) to ProThermetic tilting (on the left) Back panel, 1000x800mm, for 	·		
left and right, against the wall, 900mm width Stainless steel side kicking strips left and right, back-to-back, 1810mm width Stainless steel plinth, against wall, 1000mm width Connecting rail kit for appliances with backsplash: modular 90 (on the left) to ProThermetic tilting (on the right), ProThermetic stationary (on the left) to ProThermetic tilting (on the right) to ProThermetic tilting (on the right) to ProThermetic tilting (on the left), ProThermetic tilting (on the left), ProThermetic tilting (on the left), ProThermetic stationary (on the right) to ProThermetic tilting (on the left) Back panel, 1000x800mm, for PNC 913028		PNC 912600	
left and right, back-to-back, 1810mm width Stainless steel plinth, against wall, 1000mm width Connecting rail kit for appliances with backsplash: modular 90 (on the left) to ProThermetic tilting (on the right), ProThermetic stationary (on the left) to ProThermetic tilting (on the right) Connecting rail kit for appliances with backsplash: modular 90 (on the right) to ProThermetic tilting (on the left), ProThermetic tilting (on the left), ProThermetic stationary (on the right) to ProThermetic stationary (on the right) to ProThermetic tilting (on the left) Back panel, 1000x800mm, for PNC 913028	left and right, against the wall,	PNC 912624	
wall, 1000mm width Connecting rail kit for appliances with backsplash: modular 90 (on the left) to ProThermetic tilting (on the right), ProThermetic stationary (on the left) to ProThermetic tilting (on the right) Connecting rail kit for appliances with backsplash: modular 90 (on the right) to ProThermetic tilting (on the left), ProThermetic stationary (on the right) to ProThermetic stationary (on the right) to ProThermetic tilting (on the left) Back panel, 1000x800mm, for PNC 913028	left and right, back-to-back,	PNC 912627	
with backsplash: modular 90 (on the left) to ProThermetic tilting (on the right), ProThermetic stationary (on the left) to ProThermetic tilting (on the right) • Connecting rail kit for appliances with backsplash: modular 90 (on the right) to ProThermetic tilting (on the left), ProThermetic stationary (on the right) to ProThermetic stationary (on the left) • Back panel, 1000x800mm, for PNC 913028	• Stainless steel plinth, against wall, 1000mm width	PNC 912903	
with backsplash: modular 90 (on the right) to ProThermetic tilting (on the left), ProThermetic stationary (on the right) to ProThermetic tilting (on the left) • Back panel, 1000x800mm, for PNC 913028	with backsplash: modular 90 (on the left) to ProThermetic tilting (on the right), ProThermetic stationary (on the left) to	PNC 912981	
 Back panel, 1000x800mm, for units with backsplash PNC 913028 ☐	with backsplash: modular 90 (on the right) to ProThermetic tilling (on the left), ProThermetic stationary (on the right) to	PNC 912982	
		PNC 913028	
• Stainless steel panel, PNC 913102 ☐ 900x800mm, against wall, left	 Stainless steel panel, 900x800mm, against wall, left 	PNC 913102	

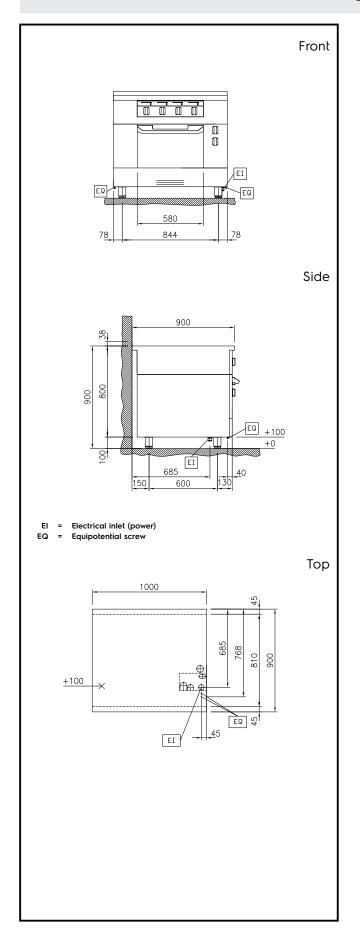


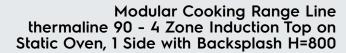


 Stainless steel panel, 900x800mm, against wall, right side 	PNC 913106	
 Endrail kit, flush-fitting, with backsplash, left 	PNC 913117	
 Endrail kit, flush-fitting, with backsplash, right 	PNC 913118	
• Endrail kit (12.5mm) for thermaline 90 units with backsplash, left	PNC 913208	
• Endrail kit (12.5mm) for thermaline 90 units with backsplash, right	PNC 913209	
• U-clamping rail for back-to-back installations with backsplash	PNC 913226	
 Insert profile d=900 	PNC 913232	
 Side reinforced panel only in combination with side shelf, for against the wall installations, left 	PNC 913268	
 Side reinforced panel only in combination with side shelf, for against the wall installations, right 	PNC 913270	
• Filter W=1000mm	PNC 913666	
Stainless steel dividing panel, 900x800mm, (it should only be used between Electrolux Professional thermaline Modular 90 and thermaline C90)	PNC 913673	
 Electric mainswitch 63A 10mm2 NM for modular H800 electric units (factory fitted) 	PNC 913677	
Stainless steel side panel, 900x800mm, flush-fitting (it should only be used against the wall, against a niche and in between Electrolux Professional thermaline and ProThermetic appliances and external appliances - provided that these have at least the same dimensions)	PNC 913689	











Electric

Supply voltage: 400 V/3N ph/50/60 Hz

Total Watts: 25 kW

Key Information:

External dimensions,

Width: 1000 mm

External dimensions,

Depth:

External dimensions,

Height: 800 mm Net weight: 197 kg

On Oven;One-Side Operated

Front Plates Power: 5 - 5 kW

Back Plates Power: 5 - 5 kW

Front Plates dimensions: 320x330 320x330 Back Plates dimensions: 320x330 320x330

Induction Top Dimensions

(width):

1000 mm

900 mm

Induction Top Dimensions

(depth):

900 mm

Sustainability

Current consumption: 39.7 Amps

